Green PLCC4 Surface Mount LED



OVSAGBC2R8

- High intensity with low power consumption
- White PLCC4 packaged in 8 mm tape on 7" diameter reel
- Compatible with automatic placement equipment
- Dimensions: 3.5 x 2.8 x 1.95 mm
- 120° viewing angle

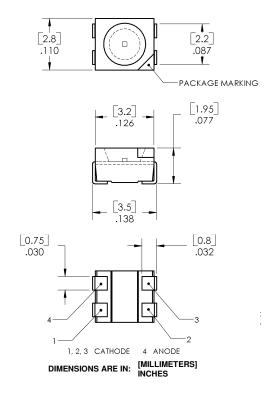


The **OVSAGBC2R8** is designed for wide angle, uniform light output. Its internal reflector and colorless clear lens optimize luminous intensity and make it ideal for backlighting applications and for coupling with light guides.

Applications

- Traffic lights
- Signal and symbol luminaire
- Mono-color indicators
- Backlighting (LCD, switches, displays, illuminated advertising)
- Interior automotive lighting (instrumentation clusters)
- Safety marker lights (steps, exit ways)

Part Number	Material	Emitted Color	Intensity Typ. mcd	Lens Color
OVSAGBC2R8	InGaN	Green	700	Water Clear





EYES OR DAMAGE TO RETINA MAY OCCUR.

DO NOT LOOK DIRECTLY

AT LED WITH UNSHIELDED

Green PLCC4 Surface Mount LED OVSAGBC2R8



Absolute Maximum Ratings

 $T_A = 25^{\circ} C$ unless otherwise noted

TA = 25 G diffes wise noted	
Storage Temperature Range	-40 ~ +100 ° C
Operating Temperature Range	-40 ~ +100° C
Junction Temperature	110°C
Junction/Ambient ¹	350° C/W
Junction/Solder Point	200° C/W
Reverse Voltage	5 V
Continuous Forward Current	30 mA
Peak Forward Current (10% Duty Cycle, PW ≤ 100 μsec)	100 mA
Power Dissipation	140 mW

Note:

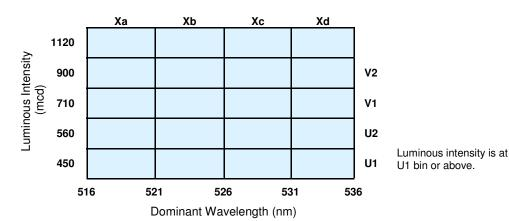
Electrical Characteristics

 $T_A = 25^{\circ}$ C unless otherwise noted

SYMBOL	PARAMETER	MIN	TYP	MAX	UNITS	CONDITIONS
l _V	Luminous Intensity	450	700		mcd	$I_F = 30 \text{ mA}$
V_{F}	Forward Voltage		3.9	4.6	V	$I_F = 30 \text{ mA}$
I _R	Reverse Current			10	μΑ	$V_R = 5 V$
λ_{D}	Dominant Wavelength	516	527	536	nm	$I_F = 30 \text{ mA}$
2 Θ½	50% Power Angle		120		deg	I _F = 30 mA

Standard Bins (I_F = 30 mA)

Lamps are sorted to luminous intensity (I_V) and dominant wavelength (λ_D) bins shown. Orders for OVSAGBC2R8 may be filled with any or all bins contained as below.



Important Notes:

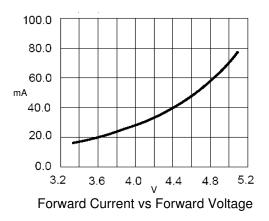
- 1. All ranks will be included per delivery, rank ratio will be based on the chip distribution.
- 2. To designate luminous intensity ranks, please contact OPTEK.

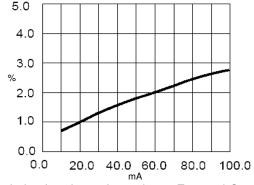
^{1.} Rth test condition: Mounted on PC board FR 4 (pad size ≥16 mm²)

Green PLCC4 Surface Mount LED OVSAGBC2R8

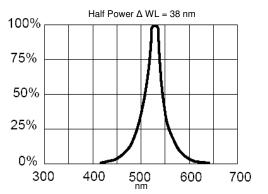


Typical Electro-Optical Characteristics Curves

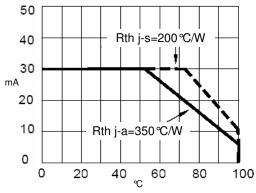




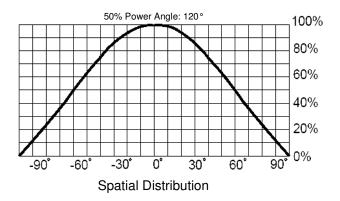
Relative Luminous Intensity vs Forward Current

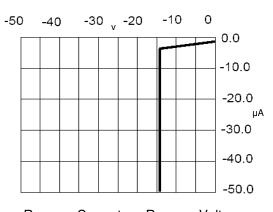


Relative Luminous Intensity vs Wavelength



Maximum Forward DC Current vs Ambient Temperature



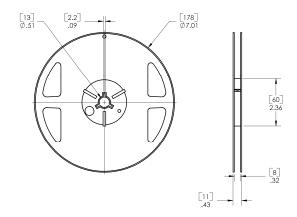


Reverse Current vs. Reverse Voltage

Green PLCC4 Surface Mount LED OVSAGBC2R8

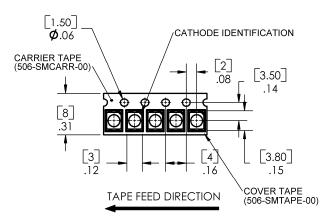


Reel Dimensions: 7-inch reel



Carrier Tape Dimensions: Loaded quantity 2000 pieces per reel

TOP SMD



Moisture Resistant Packaging

